K4 SELLUL SELLUL SEXPLORING GOD'S LOVE



Exploring God's Love

Written by Kristi Houser and Mollie Whitley with Champ Thornton

Copyright @ 2011, 2014 by Positive Action for Christ, Inc. P.O. Box 700, 502 West Pippen Street, Whitakers, NC 27891.

www.posiitiveaction.org

All rights reserved. No part may be reproduced in any manner without permission in writing from the publisher.

Second edition 2014 Third printing 2019

Printed in the United States of America

ISBN 978-1-59557-180-9

Edited by C.J. Harris Design by Shannon Brown Illustrations: Dana Thompson

Published by



Contents

		Cutout Page(s)		
Lesson 1	Creation	6	135	
Lesson 2	The Rebellion	9	137	
Lesson 3	Sent Away	13	139	
Lesson 4	The Flood	17	137	
Lesson 5	The Tower and the Promise	19	141	
Lesson 6	Isaac	23		
Lesson 7	Jacob	25	143	
Lesson 8	Joseph	29	145	
Lesson 9	The Rescue	33	143	
Lesson 10	Mount Sinai	35		
Lesson 11	The Golden Calf	37	147, 149	
Lesson 12	The Bronze Serpent	41	149	
Lesson 13	The Conquest '	45	151	
Lesson 14	David	47		
Lesson 15	Solomon	49		
Lesson 16	Elijah the Prophet	51	151	
Lesson 17	Jonah	53		
Lesson 18	Shadrach, Meshach, and Abednego	57		
Lesson 19	The Return	61	153	
Lesson 20	A Humble Birth	63	155	
Lesson 21	The Wise Men	67		
Lesson 22	Standing with Sinners	71	157	
Lesson 23	First Miracles	75	159	
Lesson 24	Disciples	79	161	
Lesson 25	Healing	83		
Lesson 26	Setting Things Right	85		
Lesson 27	Enemies	89	163	
Lesson 28	Love People	93		
Lesson 29	Love God	95		
Lesson 30	Reaching Out	99		
Lesson 31	Bread of Life	101		
Lesson 32	Transfigured	105	157	
Lesson 33	Living to Die	109		
Lesson 34	The Prodigal Son	111		
Lesson 35	The Only Way to Heaven	115		
Lesson 36	Lazarus	117		
Lesson 37	Triumphal Entry	121	157	
Lesson 38	The Servant	125		
Lesson 39	The Cross	127	165	
Lesson 40	Jesus Is Alive	129	165, 167	


Dear Teacher or Parent,

hank you for choosing our preschool study, Exploring God's Love. Here at Positive Action Bible Curriculum, it is our prayer that your students will grow in their knowledge of God and their love for Him as they discover the majesty of His glory. This study will introduce your students to one aspect of that glory—the amazing love of God. They will follow God's loving plan from the creation of the world to its climax in the life, death, and resurrection of Jesus Christ, His Son. If we can be a help to you in this study or future studies, don't hesitate to contact us.

Your friends at Positive Action Bible Curriculum

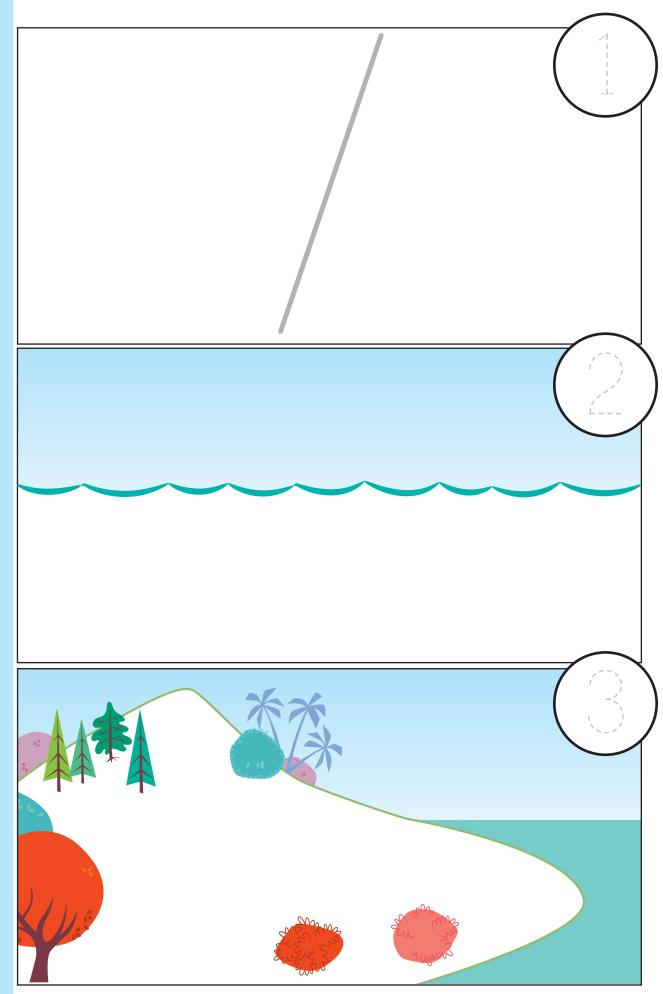
God Can Make Anything

Color the mountains and the elephant gray. Then color the butterfly and the bumblebee yellow.

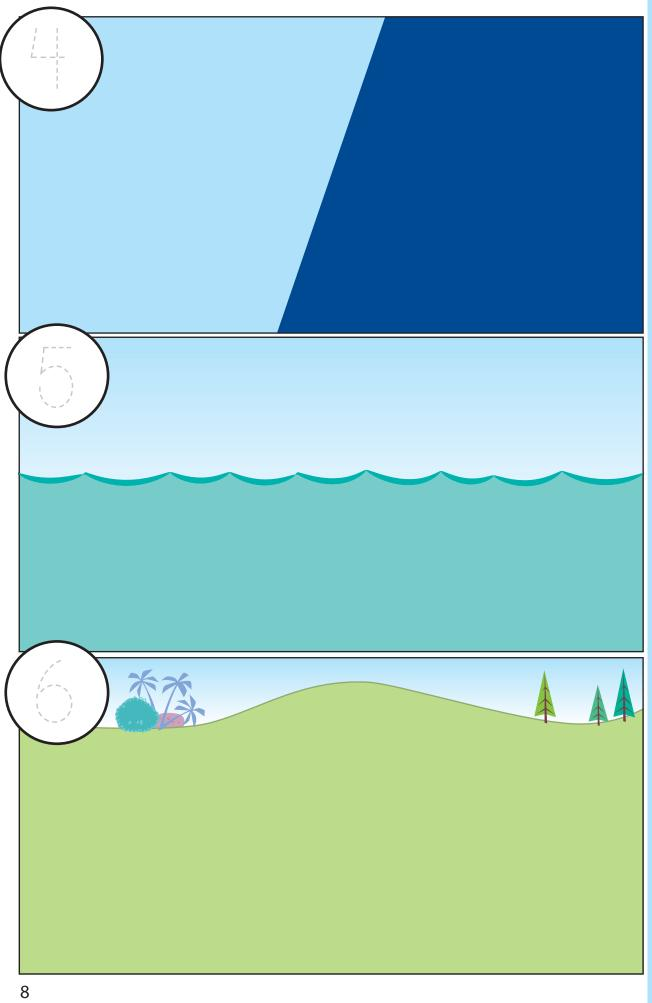



Lesson 1: Creation

Trace the numbers 1, 2, and 3. On day 1, color the day yellow and the night black. On day 2, color the water blue. On day 3, color the land green.



Trace the numbers 4, 5, and 6. On day 4, paste the sun in the day and the moon and stars in the night. On day 5, paste the birds in the sky and the fish in the water. On day 6, paste the animals on the land.





God's One Rule

Finish coloring the picture of the Garden. Then cross out the one tree that Adam and Eve were not supposed to eat from.



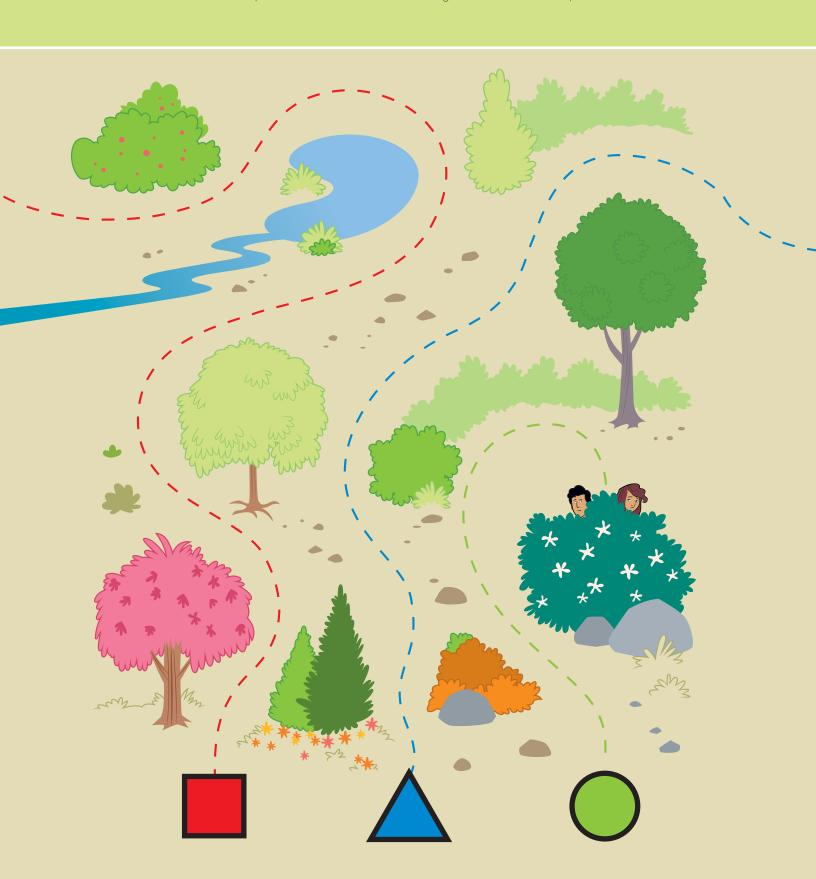
God's Rule Is Broken

Find and circle the snake hiding in the tree. Draw sad faces on Adam and Eve to show how sad they feel about breaking God's rule.



Where Are You?

Follow the paths to see where Adam and Eve are hiding. Circle Adam and Eve when you find them.



Results of Sin

Use a red crayon to circle the pictures that remind us of God's loving plan. Use a black crayon to circle the pictures that remind us of the results of sin.



Away from Home, Away from God

Paste the angels by the Garden to guard the entrance. Then color Adam and Eve.

